

CORVAN ANTIGS

VOLUME 12

NUMBER 3

MAY & JUNE 1984




RAMPSIDE/LOADSIDE



GREENBRIER SPORTSWAGON



CORVAN



Corvan Delivery

I CHURCON CHEVACKET MOTOR DAVIDAGE

CORVAN ANTICS

- The official Bi-monthly publication of CORVANATICS, a chartered chapter of CORSA. Established Sept. 1972.

Membership 00302

Stories, articles, photos or anything of interest to CORVANATICS members may be submitted to the Editor. Deadline is the FIRST of each ODD numbered month.

Membership in CORVANATICS is open to any CORSA member with an interest in Forward Control Corvairs. Annual dues are \$6 (US) and should be sent to Caroline Silvey.

President Vice-Prez	Caroline Silvey	3025 N. Meridan #503 Box 68 11016 Little Ave S. Box 68	Indianapolis IN McCordsville IN Minneapolis MN McCordsville IN	46055 55 437
East Central West At Large At Large	Robert Marlow Mike Demeter Jim Craig Ed Gridley Cecil Miller	161 Hill St 7108 Ravenwood Dr 7731 Peacock Dr Box 158 2034 Storm Canyon Rd	Midland Park NJ West Chester OH San Diego CA Franklin IN Winston-SalemNC	45069 92123 46131 27106
Historian Editor Tech. ED. Humor ED.	Robert Kirkman	17369 Robey Dr 6701 N. 30th Dr 1820 Moffat Rd Way out in left field	Leonard MI	94546 85017 48038 00000

On The Cover

Taken from an original GM take-home sales brochure, this shot typifies the type of use many of our FC's were getting over two decades ago.

In this issue we have Tom Silvey's last minute details on the Drive-In, a photo galleria on the 1984 Phoenix Corvention, more useful tech info from Bob Kirkman, and "has it really been 15 years?"

Show Your Colors!

CORVANATICS merchandise available through Caroline Silvey - Window Decals - \$1.00 ea., Jacket Patches - \$2.15, Club Stationary and Envelopes - \$.05 ea., Back Issues of CORVAN ANTICS - \$1.00 ea. Complete Set Available.

Travel Helper:

Cliff Stewart 102 Garzoli - Box 1544 McFarland, CA 93250 Days: (805)792-2989 Home: (805)792-3428 Robert J. Banks 519 2nd Street East Roundup, Montana 59072 (406)323-1544

Forward Controlling With The President



In the last issue I commented on how great it was to have Spring just around the corner. Well, getting around that corner was certainly some operation. The only good part was the lack of snow. The bad part was the rain, just above freezing temperatures and the endless days without sunshine. Those of you who live in the sun belt are either fortunate or just smarter than the rest of us (probably the latter). We have had some excellent Corvairin' weather the last few days and our local CORSA members have been very busy. Our phone has been busy for information and parts, for FC's and cars.

Don't forget the Spring Corvanatics Drive-In on Saturday June 2, 1984 at Sharon Woods Park. This activity will be in conjunction with the Cincinnati Corvair Club's Revival X. To get there take I-275 North leg to the Sharonville exit. Exit South to the first stop and go light and turn left (East) over a couple of hills (a mile or so) and look for the entrance to the park and shelter houses on your right. The Cincinnati Club usually has the Club sign out near the road where it can be seen. A group of us will caravan to the activity from the shopping center South of the I-74 and Indiana State Road 44 exit at Shelbyville, Indiana. We will leave at 7:00 AM.


Bring a covered dish, your own service and drinks. It costs \$5.00 for the day for the hot dogs and a lot of fun. There will be games, door prizes, haggling over part prices, much Corvair talk, no doubt some bragging, picnic with hot dogs furnished and people's choice concours selection. In addition, a prize is usually given for the vehicle that is in the most need of restoration. (Really the worst rust bucket there - Caroline's car won it once) For any questions contact Corvair Club of Cincinnati - P.O. Box 40153 - Cincinnati, Ohio - 45240. This is a family affair.

One last word... Please don't forget that when you send in articles from other publications that you want printed in our newsletter that legally we must have written permission to reproduce it in our publication. Therefore there may be some delay before it can be published. It would save time if you would write the publisher for permission to reprint before sending it to the editor for possible publication.

Tom Silvey

Tech Info Packet Available

Bob Kirkman reports that Dave Newell has assembled a packet of his most requested technical information, and has made it available to Corvanatics members for the cost of printing. For the cost of \$2.40 you will receive the following 18 pages of information pertaining to the 1961-65 F.C.: Paint Mfg Codes (5 pages), Prices and options (8 pages), Paint Combinations (5 pages). Order your copy now through Caroline Silvey.



From The Editor's Glovebox

Hello Corvanatics! Things are now officially back to normal here in Phoenix - our 1984 Corvention is now history and we are all heaving a sigh of relief. It was very enjoyable and a lot of fun but also a heak of a lot of work. Unfortunately on Saturday, the day of the concours. the weather man decided to end our 4 month drought. and he did it with 24 hours of cold, drizzly rain. Oh well. As you can see by the photo collage in this issue. FC's were well represented in all areas of competition. For those of you on the other end of the country, the official Spring event is the Drive-In on June 2. I sincerely wish I could attend but 4000 miles is quite a weekend drive. Of course if you're only a couple hundred miles...be there!

You may have noticed the clipping in this issue and wondered where I came up with this treasure. Well I kind of had it all along, since that fateful day in 1969, but I didn't know it until recently. What you say? A few years ago I was helping my parents unpack some fine glassware that had been stored for years. Each piece was carefully wrapped in - you guessed it - the May 14 1969 edition of the Phoenix Gazzette. Boy did my heart jump as I pawed my way through the pages - then - there it was. I thought perhaps you would enjoy reading it.

And now for the bad news...the Corvan Antics mailbox seems to be collecting cob webs lately...meaning we need you to write in and tell us about your FC. Just tell us what you're doing with it, how you acquired it. that great camping trip or anything you want to share with us. Vacation time is coming up soon. Why not write up a brief travel log of your trip and take a few goods shots of it in that ultra-scenic area you're headed for. If we get enough we'll even adda few extra pages and have a "vacation issue". It's up to you. Concerning photos...we need 'em! Black and white reproduce best. but a high contrast color photo will work. If you have a really great shot, make 5x7 and we'll use it on the cover!

15th Anniversary Already?

Corvair Reaches End Of The Line

produce the Chevrolet Cor-

In a terse announcement, with no explanation other than. "It is our regular pracline beginning Wednesday.

A SPOKESMAN for GMEs Chevrolet Division refused to comment when asked if automotive critic Ralph Nader's
Iong campaign against the cars from October through Corvair was responsible for eliminating the compact. GM vigorously denied the car is The

However, since the car were sold.

American auto industry's big- for alleged unsafe design, gest experiment with a Corvair sales dropped drarear-engine car came to an matically. Despite a company end today with the announce campaign which featured ment by General Motors bumper stickers reading, "I Corp. that it would no longer Love My Corvair," sales con-

> Nader was unavailable for comment on the demise of the Corvair.

CORVAIR WAS introduced in the fall of 1959 as an eliminate Corvair from its answer to the Volkswagen and American Motors Corp. small cars which were grab bing large chunks of the sales

> December and in the next year sales soared to 235,000. was 1961 when 317,000 cars

May 14, 1969



Tech Topics








ROOF RACKS: CORVAN AND GREENBRIER

WALLY BRENNEMAN ASKED WHERE THE ACCESSORY ROOF RACK SHOULD GO. CENTER, OR AT THE REAR. I THOUGHT THE ANSWER WAS IN ILLUSTRATIONS IN CHEVROLET'S "COMPLETE GUIDE TO CUSTOM FEATURES FOR THE CHEVY CORVAIR GREENBRIER SPORTS WAGON". THREE PLACES IN 1961, IT IS ILLUSTRATED REARWARD, ABOVE THE REAR QUARTER WINDOW. HOWEVER, THE ACCESSORY KIT #988398 HAS INSTRUCTION SHEET #3795409 THAT SAYS THE ROOF SLATS ARE TO BE 37-1/8" (YES, 1/8"!) REARWARD OF THE W/S DRIP MOULDING. THAT PUTS IT ABOUT CENTER; ABOVE THE CENTER DOORS. THAT WOULD BE THE OFFICIAL LOCATION.

I KNOW MOST ALL GREENBRIERS AT CHEVROLET ENGINEERING HAD THE RACK INSTALLED ABOVE THE CENTER DOORS. I ALWAYS HAD MINE MOVED SOMEWHAT REARWARD FOR A REASON. BY TAKING OFF THE FRONT RAIL BAR, I COULD MOUNT THE ACCESSORY ROOF TOP TENT NESTLED A BIT INTO THE RACK. I STILL HAD HALF A RACK LEFT TO CARRY "STUFF". MY POSITION WAS ABOUT HALF WAY BETWEEN WHERE IT WAS SUPPOSED TO BE AND WHERE THE INCORRECT ILLUS-TRATION SHOWED IT TO BE. MEMORY IS DIM, BUT I BELIEVE IT WAS NOT PUT ALL THE WAY BACK IN ORDER TO KEEP SOME WEIGHT ON THE FRONT AXLE, AND THE FRONT BAR WOULD HAVE TO BE REMOVED REGARDLESS. THERE MAY BE SEVERAL VEHICLES STILL RUNNING AROUND THAT WERE SOLD OUT OF ENGINEERING LIKE THAT.



Stuart Pam had sent a note to Tom Silvey asking information on carburator choke thermostat rods. They come in shorts and longs for what reason? As I studied engineering paperwork, I found the subject to be a bit more interesting than I might have expected. There have been 3 lengths of lower rods and 2 sets of upper rods. There are some part numbers in the Chevrolet P&A book, but no illustration.

Year	Lower Rod	Length	Upper Rod
Early 1962	3813758	5.72	3813521 3813787L
Late 1962	3819237	6.92	3819239L 3819238R
1964-9	3847828	7.37	Same as late '62

Start of 1962 had the threaded sleeve of the lower rod below flush with the cylinder head. It was raised 1.2" during the model run to allow access for repair re-tap if the threads were damaged. Upper rods were shortened about 1". In 1964, a "heat stove" was added to the cast iron manifold "to insure correct choke come-off time and solid performance during warm up". The thermostat housing was changed to put the thermostat closer to the manifold and the lower rod was lengthened again. Upper rods remain unchanged. Thermostat mounting tab was on the edge of the 1962-3 part; about centered on the 1964-9

Besides having different dimension thermostat housings for '62-63, and '64-69, there are also two thermostat springs for 1964-9:


Engine Type		Part Number Thermostat Spring	Movement Rate	Torque
1964-9 Standard	*Black Oxide	7834	"low"	"high"
1964-9 High Performance	*Yellow	` 7835	"high"	"low"
1962-3 Standard and H.P.		3529	"mid"	"mid"

^{*}Probably obscured by time & heat.

Part number is stamped on the outer coil and can usually be seen after clean-up with a mild wire wheel.

Mid-year 1964 and then 1965, there was a cylinder head change to not run the thermostat housing slot out into the rocker cover gasket surface. That caused new thermostat and housing assemblies to be released with corners of the mounting tab cut off at about 300 angle. Other lengths, dimensions, performance specifications remained unchanged.

> K.a. Kirkman Robert A. Kirkman



CORVAN ANTICS 6701 N. 30th DR. Phoenix, AZ 85017

FIRST CLASS



CORVANATICS

THE FORWARD CONTROL CORVAIR PEOPLE