

CHEVROLET TRUCK ANTENNA

A new four section, hermetically sealed antenna designed to eliminate failures from moisture grounding out the antenna.

The rod, mast and antenna body will constitute a single unit and can be extended to about 54 inches and lowers to about 12 inches to prevent damage when entering or leaving the garage. The tubes are brass with a chrome finish that resists rust and corrosion. The antennas are well braced and will remain in proper position.

The antennas are matched to the radio sets and will give maximum performance in poor radio signal areas.

PART NO'S.

985472—Chevrolet Truck antenna

985473—Chevrolet tilt cab antenna

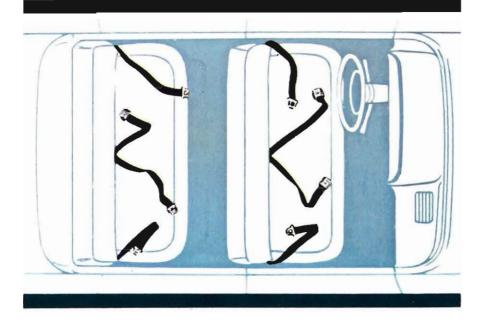
985444—Corvair Series 95 antenna



CHEVROLET TILT CAB ANTENNA



CORVAIR 95 ANTENNA









Instant action on metal to metal buckle. Releases with the flick of the finger. Snaps firmly together and stays securely fastened until released.

CHEVROLET SEAT BELTS

1963 passenger cars will continue to have provisions in the floor pan to quickly install front seat belts.

Chevrolet belts are approved in all states requiring approval of webbing, buckles and floor attaching parts and meet or exceed all known specifications of the GSA, General Services Administration; CAA, Civil Aeronautics Authority; SAE, Society of Automotive Engineering.

The metal to metal type buckle is used instead of the more common cam type. The metal to metal type can be released in case of emergencies by the slightest pressure on the buckle release for quick exit from the vehicle.

Available in seven colors to exactly match car interiors.

PART NO'S.		FACTORY	OPTION	NO.	A37	
Front	Color	Rear	影響影響机	111111		
985508	Aqua	985619	整理器	17世	動房	
985511	Black	985541	福温量数用		14%	
985499	Blue	985622	医结片线机	4. 建门门		
985509	Fawn	985618	124 24		UII.	
985510	Green	985621	接着影響	, 門科 : 1		
985498	Red	985620	多种的用			
985437	Saddle	985623				

Any rear seat belt can be installed on any truck model. For models C1406-16-K1406-16 a 985580 reinforcement plate is required.

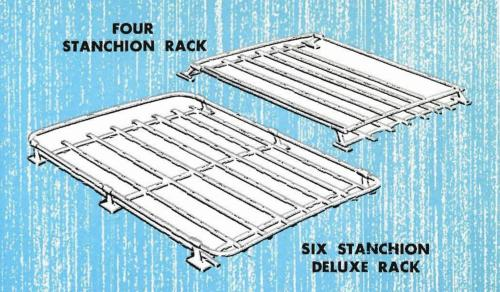


LOCKING GASOLINE TANK CAP

A chrome plated cap with a tumbler type lock in center of cap with two coded keys. The cap prevents the gasoline from being siphoned from the tank and prevents any one from putting anything in the tank without the keys.

Helps to discourage car theft as the fuel supply cannot be replenished without the keys.

PART NO'S.
988270—All Chevrolets and Corvairs
988277—All Chevy II, all Chevrolet trucks
and Corvair 95



LUGGAGE CARRIERS

A permanently attached roof type luggage carrier that adds considerable more luggage space to the station wagon and will handle a wide variety of cargo or luggage evenly distributed in the carrier.

Stainless steel is used in the sides, front and rear rails as well as the bed. The rail uprights are chrome plated die-castings and the entire unit will resist rust and corrosion and retain a bright appearance indefinitely.

The carrier is attached to the roof by special type screws and self-sealing nuts to prevent any water leakage in the roof. Rubber pads are used at all points of contact with the roof to prevent metal to metal contact and eliminate all possibilities of squeaks or rattles.

PART NO'S.

985499—Deluxe Chevrolet station wagon
985494—Chevrolet and Chevy II station wagon
985056—700-900 Corvair
985398—Chevrolet panel truck, Corvair, Corvans
and Greenbriers



CHEVROLET



CHEVY II



CORVAIR AND ALL TRUCKS

ELECTRIC CLOCKS

Precision reliable time pieces with illuminated dials that harmonize with all other instruments on the panel and can be dimmed along with the other instrument panel lights.

Automatic regulation allows the clock to be regulated by resetting the time, when clock is running fast and the time is turned back to correct time, the clock movement is automatically slowed down; when set ahead, will increase the speed of the clock movement.

Standard equipment on the Impala's.

PART NO'S.
985503—all Chevrolets
985581—all Chevy II
985329—all Corvairs and Chevrolet trucks



MODULATED FAN CLUTCH

The fan clutch is installed between the fan blade assembly and the fan belt pulley and is known as the viscous-drive type clutch.

The fan clutch provides greater low speed cooling when underhood temperatures are above 140° degrees Fahrenheit, and conserves horsepower at high speeds as no additional driving force is required once the fan speed reaches 3200 R.P.M.

Benefits of the fan clutch are elimination of the fan roar at highway speeds, increased horsepower at higher speeds, and better gasoline mileage.

PART NO. FACTORY OPTION NO. KO2 985355—Chevrolet V-8 283 engines




AUTO COMPASS

A dependable high quality compass with illuminated dial and designed especially for automobile use.

The compass incorporates special type compensators to off-set the masses of iron and electrical equipment in an automobile so that the directions of the compass can be adjusted quickly and easily.

The compass can be installed on Chevrolet passenger cars, Chevy II and Corvairs except convertibles.

PART NO. 985002



LITTER CONTAINER

Many states and cities have passed laws prohibiting the disposing of any litter on the streets or highways. Most cities and states have heavy penalties for the violation.

The Chevrolet litter container is a handy container for storing all car litter and is made from a heavy gauge plastic and is water-proof, sanitary and can be easily removed for emptying or washing when necessary.

The litter container can be installed on all Chevrolets, Chevy II's and Corvairs as well as most makes and model cars.

PART NO. 985482



GUIDE-MATIC HEADLAMP CONTROL

An electronic device designed to automatically switch the headlamp beams from low to high beam and back to low beam at just the right time and distance for safer night driving.

The small phototube mounted on the instrument panel picks up the headlamp rays of approaching cars and converts them into electrical impulses that are transmitted to an amplifier unit and builds up the impulses that in turn automatically actuates the headlamp dimmer switch.

Guide-Matic thinks ahead with the speed of light, gives you the right light instantly, automatically for better vision, convenience and safety.

PART NO. 985519—all Chevrolet



LUGGAGE CARRIER COVER

A heavy gauge vinyl plastic cover that fits into the station wagon luggage carrier and will keep the luggage dry and clean.

Two vinyl tabs with "DOT" fasteners are located on all four sides of the cover to keep the cover in position in the luggage rack. A zipper across the front and right side to facilitate loading and unloading of the rack.

Two long web straps are furnished to strap the luggage or cargo into the carrier to prevent shifting of the contents while driving.

PART NO'S.

985300—Chevy II station wagon

985314—Chevrolet station wagon—Greenbrier—
Corvan




DELUXE SEAT COVER

A high quality fiber seat cover that fits all standard truck cab seats.

The heavy fibers are dyed with color fast dyes and woven and bound with a heavy gauge clear plastic trim that will withstand the hard every day use of the truck.

The cover protects the original seat covering and allows air to circulate through the cover for a cooler, more comfortable ride.

PART NO. 985370



CHEVROLET TRUCK RECIRCULATING HEATER AND DEFROSTER

The large copper heater core is heated by hot water from the engine and the heated air circulation in the cab interior is controlled by a three speed centrifugal blower. The defroster and blower motor control knobs are an integral part of the instrument panel.

The high capacity air distribution assures sufficient heat to the defrosters to keep the windshield clear of steam, ice and snow.

PART NO. FACTORY OPTION NO. C 43
988101—all except tilt cab



CORVAIR 95 GASOLINE HEATER AND DEFROSTER

An aircraft type gasoline heater that can be installed in the cab forward pick-ups and Corvan panel trucks and supplies heat almost instantly when the engine is started.

The heater is controlled by adjusting the temperature control knob that actuates a bimetal helix thermostat located in the air stream of the heater. The thermostat controls a microswitch that cycles the heater to maintain an even heat in the truck.

PART NO. 985648—all FACTORY OPTION NO. C 45



TRUCK EMERGENCY AND SAFETY KIT

The unit consists of three oil burning flares, three fusees and three flags with staffs that meet state and Interstate Commerce Commission (I.C.C.) specifications and have the Underwriters Laboratories approval and seal.

The oil flares have a retractable burner and a snuffer cap. The fusees and flags are the same type as those listed in the index under separate part numbers and are available as replacement for the kit when original ones have been used or require replacement.

A deep drawn lid and body with mounting holes pre-punched in the bottom of the body for quick, easy installation. The lid is secured to the body of the kit by a pin and hasp; the lid also has hold downs to keep flares from rattling.

PART NO.
988020—all Chevrolet trucks—Corvair 95's




EMERGENCY TOOL KIT

A durable plastic tool bag with a clear plastic front with a good hammer, Phillips head screw driver, straight blade screw driver, three drop forge open end wrenches and a spark plug wrench.

The tools in the kit will serve most all minor road emergencies as well as many other uses around a boat or home.

The tools in the kit are adaptable to all Chevrolets, Chevy II's, Corvairs, Chevrolet and Corvair 95 trucks.

PART NO. 988032



CHEVROLET







CORVAIR

BACK-UP LAMPS

Back-up lamps will be standard equipment on all Chevrolet Impala's and Corvair Monza's in 1963.



Back-up lamps will be available for dealer installation on all Chevrolets, Chevy II's, Corvair and light duty Chevrolet trucks.

The lamp automatically lights when the vehicle is shifted into reverse and provides a bright light to the rear of the vehicle.

PART NO.'S

985518-all Chevrolet except station wagon

985517--Chevrolet station wagon

985500—all Chevy II except four speed

985417—all Corvairs except four speed

985445—adapter for Corvair four speed

985543—Chevrolet trucks

C1404-05-06-16-34

C1504-34-C2504-34

C3604-04-K1404-05-06-16-34

K2504-34



CHEVROLET CAB CLEARANCE LAMP

A streamlined lamp that can be attached to the cab roof at the corners of the cab or in multiples of two or three in the center of the cab roof.

The base of the lamp is a stamping, chrome plated to resist rust and corrosion. The amber lens and lamp are approved in those states requiring approval.

The lamp package contains one lamp and is complete with all necessary parts and wiring harness.

PART NO. PART OF FACTORY OPTION NO. V 75 985377—all Chevrolet cab and panel trucks



COURTESY LAMPS

The lamps are installed to the lower edge and extreme outboard ends of the instrument panel and are automatically lighted by door jam switches located in the front door pillar posts when either front door is opened.

Two bright beams of light are cast over a large area of the front compartment floor for safe entrance or exit from the car at night.

PART NO.'S
985574—all Chevrolet, Corvair, Corvair 95 except
convertible
985294—all Chevy II



CORVAIR 95 DOME LAMP

The lamp can be attached to the roof panel of the Corvan and Greenbrier models.

The lamp includes two door jam switches, one for the right front load door and the other for the left rear door. The lamp is connected directly to the battery circuit and automatically lights the lamp when either of the doors with the jam switches are opened.

The lamp lights the entire load area and permits easy loading or unloading at night.

The lamp is complete with all necessary attaching parts and wiring.

PART NO. 988346



GLOVE COMPARTMENT LAMP

The glove compartment lamp is standard equipment on all Impalas, Bel Airs and Monzas and can be installed on all Chevrolet Biscaynes, Chevy II's, 500 and 700 series Corvairs and all Chevrolet C-K-L-M-D60-E80 trucks in the provision made available in the glove compartment.

The lamp automatically lights when the glove compartment door is opened, and turned off when door is closed.

PART NO. 985273



CHEVY II

CORVAIR





CIGARETTE LIGHTERS

An automatic release lighter with a lamp attached to the lighter housing for easy replacement of the lighter element into the lighter well at night.

The element is equipped with an ash shield to help prevent live ashes and sparks from dropping on cloth or upholstery.

A thermo-spring holds the element in the socket until properly heated for use and then automatically releases the element.

PART NO.'S

985611-Chevy II-100-200 series

985609—Corvair 95 trucks

985610—Chevrolet trucks



REAR DOOR SAFETY LOCK

The rear door safety locks replace the production door lock plunger knobs. The safety locks are chrome plated and designed to slip into the rear door window garnish mouldings without removing the moulding.

When the knob of the safety lock is pushed down into the locked position, it requires a key or other type object to pull the plunger knob up. Prevents children from opening the rear doors accidentally.

Part number covers one pair, twelve pair are mounted on a colorful counter display. Orders must be in multiples of twelve pairs.

PART NO.

985295—all Chevrolets, Chevy II's and Corvairs



STATION WAGON REAR COMPARTMENT MAT

A tough, long wearing, all new rubber mat designed to fit the luggage area of all Chevrolet station wagons and to protect the production floor covering.

The mat is available in a neutral gray, and will harmonize with the interior of all Chevrolet station wagons.

When soiled, can be cleaned with soap and water or any good rubber cleaner.

PART NO. 988455



INSIDE REAR VIEW NON-GLARE MIRROR

The non-glare mirror is mounted to the regular production rearview mirror bracket, except for Chevrolet truck cabs and Corvair 95 trucks, a special rear view mirror bracket is available.

The mirror is the wide angle prismatic type and can be changed from a clear day time, to a non-glare night mirror by a twist of the knob on the lower edge of the mirror.

The non-glare position eliminates the glare of headlamps in the mirror from cars following at night.

PART NO'S. FACTORY OPTION NO. PART OF Z 01 987701—Chevrolet, Chevrolet trucks 985152—ChevyII, Corvair and Corvair 95 985173—bracket for Chevrolet and Corvair 95 trucks



CHEVROLET EXTENDABLE REAR VIEW MIRROR

The extendable arm can be adjusted from a 12 inch closed position to a full 20 inches that will give good rear vision on all legal width bodies.

The 5 x 7 inch mirror glass is first surface chrome glass and is mounted into the mirror frame with a rubber seal to prevent moisture from collecting back of the glass.

The mirror can be installed on the left hand door with no additional parts. To install the mirror on the right hand door, an adapter bracket is required.

PART NO'S.

985278—left hand—all Chevrolet cabs and panel truck 988190—bracket for right hand installation



DELUXE CORVAIR 95 REAR VIEW MIRROR


A 7½ x 10½ inch first surface chrome glass mirror that can be installed on all series 95 pick-ups and Corvan panels.

The mounting brackets are designed to eliminate vibration of the mirror under all driving conditions. The cameo white finish reduces rust and corrosion.

The mirror can be installed as a right or left hand mirror without any additional parts.

PART NO. 985285

FACTORY OPTION NO. D29



LEVEL FLOOR PLATFORM

Two units are required to make the installation on model 1254 Corvair 95.

The one unit consists of all the sill assemblies, reinforcement assemblies, supports and all necessary hardware to obtain a flat floor.

The other is an adapter unit. The two units contain all necessary parts to complete the installation except the wood for the floor and it should be purchased locally.

PART NO'S. 985305—floor assembly 985306—adapter



SPRAY TOUCH-UP

Factory matched paint in an aerosol spray can. Just the thing for small shop refinishing jobs. Eliminate time and cost of mixing and matching. Has great over-the-counter sales appeal. Available in 20 cans of assorted colors with display or 6 cans dealer's choice of colors.

TUBE TOUCH-UP

The handiest and most inexpensive way to touch-up small stone bruises, paint chips and rust spots. This "glove compartment size" has its own brush that never needs cleaning because it stays soft in the paint when not in use. The cap also has a supply of rubbing compound with an applicator that makes it easy to blend the edges of a chip before touching-up. Each tube is painted the color of its contents for "No Mistake" buying. Available in 24 tubes of assorted colors with display of 6 tubes dealer's choice of colors.

PART NO'S.

985662—assorted 20 cans 1963 colors

985661—assorted 24 tubes 1963 colors

988023—spray touch-up—dealer choice of 1961-62-63 colors

987865—tube touch-up—dealer choice of 1961-62-63 colors



CORVAIR 95 RADIO

A manual tuned radio for all Greenbriers, Corvan panels and pick-up trucks.

A modern radio with all the latest electronic features including printed circuit boards, automatic volume control, high energy speaker and genuine Chevrolet quality.

The radio is an all transistor radio and starts to play the instant the radio is turned on.

PART NO. 985442 FACTORY OPTION NO. U 60



CORVETTE RADIO

The radio is a superheterodyne, signal seeking radio with five low voltage tubes and one high power output transistor with an undistorted power output of 4.5 watts that is comparable to any eight tube radio in performance.

The radio has five push buttons that can be set to any five predetermined stations for quick easy tuning. The signal seeking tuning bar automatically tunes in the next station to the dial setting when the tuning bar is depressed.

An outstanding radio for a sports car.

PART NO. 985395




REFLECTOR FLARES

Three double reflector flares in a rattle-free holder that protects the flares from damage and makes storing in the truck easy.

The reflectors are of lucite with a candle-power reflection reading that exceeds state and Interstate Commerce Commission (I.C.C.) requirements. The lenses swing from the base and lock in an upright position and can be seen easily day or night.

The hand cam action on the holder makes it easy to remove or replace the flares in the holder.

PART NO.
988293—all Chevrolet and Corvair 95 trucks



CHEVY II REAR ARM REST

The arm rest frames are made of strong plastic and covered with a padded sponge rubber and a heavy gauge vinyl plastic to match the interior trims of the Chevy II passenger cars and station wagons.

The arm rests include an ash tray receiver in each of the arm rests for rear seat passengers. They serve a dual purpose, first as an arm rest to reduce fatigue, and as an inside door pull for closing the door.

PART NO'S.

985478—fawn—series 100 and 200

985479—aqua—series 100 and 200

985480-red-series 100 and 200



TRUCK ARM REST


Made on a sturdy frame, using foam rubber padding and covered with vinyl leather to match the cab interior.

The arm rest serves a dual purpose to reduce driving fatigue and as an inside door pull for closing cab door. Part number covers one arm rest and can be installed on either the right or left hand door.

The arm rest can be installed on the series 95 truck with the addition of a 988410 adapter package.

The part number covers one arm rest.

PART NO'S. 985231—arm rest 988410—adapter for 95 series trucks



CHEVROLET TRUCK SAFETYLIGHT

The safetylight can be installed on all regular truck cabs, panel trucks and suburban carry-alls.

The light has a six inch sealed beam unit that casts a beam of light about 1,500 feet in any direction from the truck.

The safetylight can be installed on the right hand side by adding a 988092 right hand mounting bracket to the left hand safetylight package.

PART NO'S.

988090—complete left hand installation 988092—bracket for right hand installation



CORVAIR 95 SAFETYLIGHT

The safetylight has an adjustable mirror in the safetylight head that can be rotated to the right or left as well as up and down to obtain the best mirror location for the driver; in addition, the driver can adjust both the light and mirror from inside the vehicle.

The safetylight has all the features of the other safetylights, and can be mounted on either the right or left hand side with no additional parts.

PART NO. 988335



CHEVROLET TILT CAB SAFETYLIGHT

The safetylight has a six inch sealed beam unit that casts a beam of light up to 1,500 feet in any direction from the cab.


The safetylight can be installed on all tilt cab trucks.

The lamp package is for a left hand installation and requires no additional parts. For a right hand installation, a 988379 bracket is required.

PART NO'S.

988378—complete left hand installation

988379—bracket for right hand installation



RADIATOR INSECT SCREEN

A fine mesh screen designed to fit in front of the radiator core to prevent insects from plugging the radiator core.

The screen will help to prevent overheating and maintain proper engine cooling efficiency.

The part number covers one screen and twelve part numbers are packaged in a carton.

PART NO.
985296—all Chevrolet, Chevy II and Chevrolet trucks



CORVAIR

PARKING BRAKE SIGNAL

The parking brake signal is the same as the standard production signal used on the Impala series. The brake signal is installed into the instrument panel and when the parking brake is applied a red light will flash on the instrument panel until the parking brake is released.

The signal prevents chances of driving with the parking brake on and eliminates such costly repairs as brake drums and new brake linings.

PART NO'S.

985436—all Chevrolet 11-12-15-1600 series

985248—all Chevy II's

985333—all Corvairs

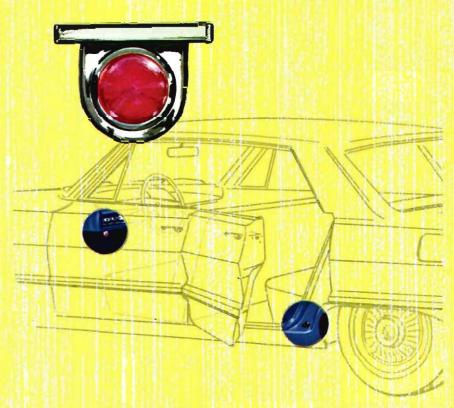


DIRECTION SIGNAL CONVERSION

A direction signal lamp conversion unit for changing the front production parking lamps direction signal to double face direction signals.

The unit has all the necessary wiring and hardware to make the change quickly.

PART NO'S. 985583—Chevrolet trucks C10-20-30-K10-20 985398—all Corvair 95



REAR DOOR WARNING SIGNAL

A warning signal to the driver. A red light will flash on the instrument panel when either rear door is not completely closed.

A jam switch is installed in each of the rear doors at the lower edge of the doors and the switch does not turn off on either door until the doors are completely closed and in the second closed position. The warning light is located directly in front of the driver on the instrument panel.

PART NO.
985591—all Chevrolet, Chevy II and Corvair
four door sedans



HAZARD FLASHER SWITCH

When switch is turned on, all four direction signals instantly flash a warning.

Provides safe emergency roadside parking and creates a safety zone around the truck if disabled. The ignition switch and cab doors can be locked while away to obtain help.

Requires no alteration to the truck wiring harness and all connections are made with snap-on connectors.

A dependable and unmistakable warning device for all emergencies in all kinds of weather conditions.

PART NO.

985600—all Chevrolet 1000—Chevy II 1-2-3-400— Chevrolet trucks C-D-E-K-L-M-S-T-U all Corvair 95 PART OF TRUCK FACTORY OPTION NO. V75



VENTSHADES

Stainless steel shades that are attached to the top edge of the window glass channels. The underside of the shades are finished in a soft green to reduce sun glare and eye strain.

The shades permit the windows to be left partly open when the car is parked to allow the summer heat to escape. Helps ventilate the car and reduce window fogging on damp rainy days.

PART NO'S.

985528—all Chevrolet four doors except station wagon and sport sedans

985527—all Chevrolet two door sedans and coupes except sport coupe

985529—all Chevrolet four door station wagons

985337—all Chevy II four doors except station wagon

985336—all Chevy II two door sedans and coupes except sport coupe

985338—all Chevy II station wagons

985166—all Corvair four door sedans

985167-all Corvair two door

985025-all Corvair 95 trucks

988127—all Chevrolet truck cabs and panels



RIGHT HAND SUN VISOR

The right hand accessory sun visor is identical in size and color to the left hand production visor.

All provisions for mounting the right hand visor are incorporated in the vehicle for quick easy installation.

PART NO'S.

985235—all Chevrolet truck cabs and panels except tilt cab

988339—all Chevrolet tilt cabs

985238—all Corvair 95 trucks



WINDSHIELD WASHERS

All Chevrolet, Chevy II's, Corvairs, Chevrolet trucks and Corvair 95's have a single speed windshield wiper motor and assembly in production. However a two speed wiper and washer combination is available as a factory option under C 14 option. An accessory push button type windshield washer is available for all Chevrolet vehicles with the single speed motor and wiper assembly.

When the button is depressed, both the windshield washer pump and wiper motor start automatically. When windshield glass is clean, driver turns off the wiper motor.

PART NO'S.

985465—all Chevrolet passenger cars

985491-all Chevy II's

985512-all Corvair

985468—all Chevrolet trucks except tilt cab

985467—all Chevrolet tilt cab

985513—all Corvair 95 trucks



REAR SLIDING CAB WINDOW

The window unit replaces the solid window in the rear of the cab.

A new weatherseal and glass channel is installed allowing the window to be slid open. Can be installed in all cabs except cabs equipped with panoramic rear window.


PART NO. 985379—all C-K-L-M-D60-E80

OUTDOOR LIVING EQUIPMENT

FOREWORD

The Greenbrier sports wagon has given a new way of life to those who love the outdoors. It can be equipped to give most all the comforts of home on your sun and fun trips.

The following equipment is available through your regular General Motors Parts Division Warehouse.



CENTER WINDOW SCREENS

Attached to the two center windows on each side of the Green-brier, these custom-made screens allow perfect, insect-free cross ventilation to the interior of the Greenbrier. And they are mounted so as not to interfere with the operation of the windows. Package includes four rustproof aluminum screens. Screws are provided for mounting in left side panel windows. Two pairs of brackets are provided for mounting in windows of double doors on right side. Extra pairs of brackets are also included for vehicles with optional double doors on left side. PART NO.


985100*



POP-UP TENT

Famous Pop-Tent design pops up in minutes, has enough room to accommodate four adults on air mattresses. Sail boat drill cloth (7.68 oz.) in red and white. Sturdy Fiberglas ribs eliminate need for interior poles. Tent is 6 foot, 4 inches high with an 8 foot by 10 foot pearl-gray, sewn-in floor. Complete front zipper closure. Large 22 inch square rear window with nylon mosquito netting. Eight steel stakes. When broken down, tent and stakes, even the shelter unit described on page 72, fit into a sturdy carrying bag with draw-type opening.

PART NO. 985101*




CAR TOP SLEEPER

The sleeper unit is 6½ foot by 4 foot and 33 inches high when erected, with a base of ¼ inch plywood. Large enough for a ¾ size double bed mattress or two 27 inch by 72 inch air mattresses, which remain in place when the unit is folded down into a neat package for traveling. Collapsible metal frame supports, durable waterproof olive drab canvas. Nylon mesh protects unit while traveling and can be used as canopy when unit is raised. Poles and guy ropes for canopy not furnished with unit.

Two oak bars to support unit on Greenbrier roof, including 8 suction cups, 4 safety straps, 8 brackets, 4 rubber coated drip mold hooks, and small hardware.

The two section ladder unit is equipped with four rubber tip protectors and can be carried in sleeper unit or inside vehicle.

PART NO. 985102*



CAMPER UNIT

A custom made unit that will convert the interior of the Greenbrier into a mobile home.

The seat faces forward and can be folded down into a full size double bed.

Included is a 25 pound ice chest built-in to keep food and drinks cool, along with a built-in sink and 14 gallon water supply. A small table is furnished and it can be set up between the front and second seat or attached to the side door for out door use.

Included in the unit are drapes and necessary rods, drawers under the seat for storage, a vinyl floor that installs over the regular Greenbrier floor and a full length Formica top kitchen counter.

PART NO. 985654*



CARGO AND BAGGAGE NET

Campers, sportsmen, families, resorts and hotels will appreciate this helpful aid which permits full use of Greenbrier's rear most cargo space. It's a nylon net, attached to the roof and floor behind the rear seat, enabling baggage and cargo to be stacked right up to the roof with no danger of toppling over on passengers. Made of exceptionally strong nylon mesh, the net is bordered with a white vinyl trim reinforced by steel rods at strap attaching points. Five heavy-duty adjustable straps permit easy installation and removal.

PART NO. 985104*



DRAWER UNIT

Sturdy, rattle-free drawer fits under intermediate seat. 15" deep, 35" wide and 7" high. Sliding top protects drawer against dust, makes it ideal for storing clothing, cameras, delicate instruments, camping gear or business records, without any need for dust protection wrapping. Drawer is also handy for sports equipment, children's games, parcels and small luggage. Slides on each side of drawer glide smoothly over tracks installed on top of seat frame. Friction latch attached to floor keeps drawer secure and rattle-free. Drawer can be installed to open either forward or to the rear, depending on seat position.

PART NO. 985105*



SHELTER UNIT

Handy tarpaulin finds many uses; as a four (4) pole canopy providing shelter and shade, as a windbreak, or as a protective covering draped over camping gear. 13 ft. long, 10 ft. wide at front and $7\frac{1}{2}$ ft. wide at rear. Made of 10.10 oz. Army Duck in red and white colors to match tent unit. Comes equipped with four sectioned aluminum poles, two 8 ft. poles and two $7\frac{1}{2}$ ft. poles, four ropes, four steel stakes and four steel rope tighteners. Shorter poles insure adequate slope for drainage. Tarpaulin is reinforced at strain points with Chrom-Leather for longer life.

PART No. 985106*



TABLE UNIT

Here is an ingenious table that converts the Greenbrier into a mobile office, dinette or recreation room, and serves double duty inside or outside the vehicle. Inside the Greenbrier, the table is set up ahead of the rear most seat, with optional third seat, second seat must be reversed to face the table as well. Large 2 ft. x 4 ft. table is firmly attached for inside use. For outside use, the unit is easily removed from the vehicle, and legs are attached to form a three-legged outdoor table. Out on the job, businessmen, engineers, surveyors and salesmen will appreciate the large desk surface. Families will find the table ideal for camping, picnicking, and use during long family trips.

PART NO. 985107



CHILD BED

A comfortable bed for a child that can be assembled quickly onto the front seat of the Greenbrier sports wagon.

When not in use folds down and can be stored in a minimum amount of space.

An ideal addition to the camper unit when additional sleeping room is required.

PART NO. 985359*